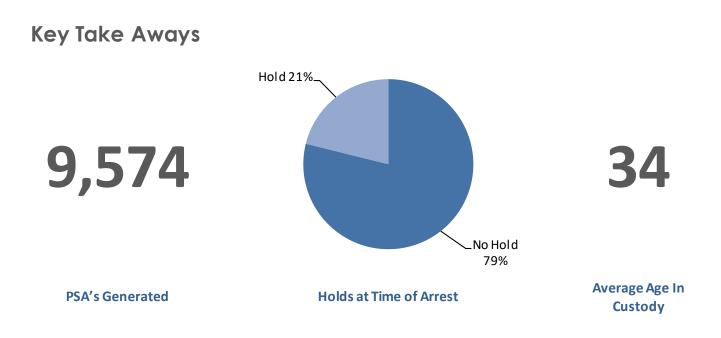




Quarterly Report to the Pretrial Subcommittee

In Custody Defendants: Public Safety Assessment (PSA)

Reporting Period: June 1, 2017 – December 31, 2019



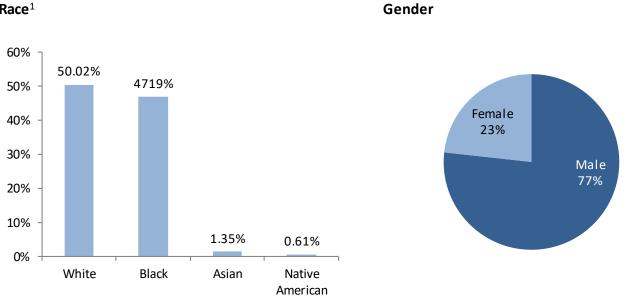
About the Public Safety Assessment

The Public Safety Assessment (PSA) was implemented in Dane County in April 2017 as part of a collaborative assessment project with the Laura and John Arnold Foundation (LJAF) and the Access to Justice Lab (A2J) at Harvard Law School. The PSA was developed by LJAF to assist pre-trial judges gauge the risk a defendant poses by helping to predict the likelihood that an individual will commit a new crime if released before trial, and to predict the likelihood that an individual will fail to return for a future court hearing. The PSA will also flag defendants who present an elevated risk of committing a violent crime.

The following report is derived from PSAs generated during the reporting period. PSAs are relevant for defendants who are *in custody* awaiting their initial appearance and does not apply to defendants who have posted bail prior to their initial appearance. All data presented in this report should not be construed to provide any causal claims related to the PSA and subsequent court decisions. An Appendix is attached to provide comprehensive information on quarter and year-to-date statistics.

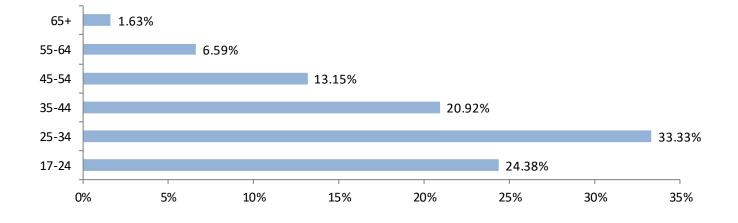
Demographic Characteristics

For the 9,574 PSAs generated, the average age at arrest is about 34 years old. The majority of defendants (8,885) are non-Hispanic or Latino (~93%), 660 (~7%) defendants have Hispanic or Latino ethnicity.



Race¹

Age at Arrest



¹ Race is documented as unknown for 70 defendants. A defendant can identify as more than one race.

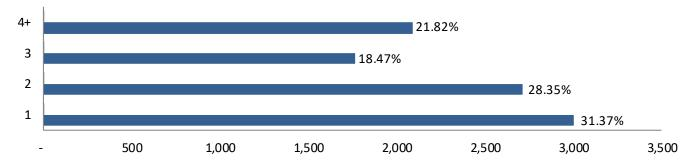
Dane County Criminal Justice Council • Research and Innovation Team Q4 Report Published: March 11, 2020 - DRAFT Prepared for: Dane County Criminal Justice Council, Pretrial Subcommittee

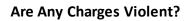


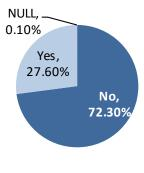
Charge Information

These measures are for charges from arrest records over the reporting period. PSAs with most serious charge type as a county ordinance or a non-criminal charge are not included in the study, yet are reported below. The maximum number of arrest charges for a defendant is 30. Enhancers to charges are coded as additional charges and are included in the data counts below.

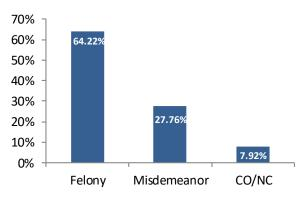
Number of Charges per Arrest







What is the most serious Charge Type?

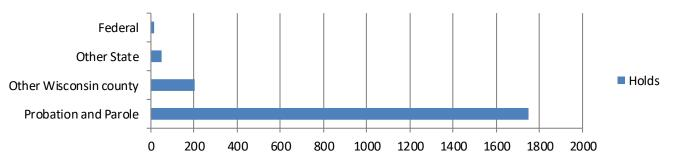


COUNT

AND INNOVATION TEAM

Hold at Arrest

This measure identifies whether a defendant has a hold at the time of arrest. The vast majority of defendants (7,574, 78.96%) had no hold. 1,748 (18.22%) defendants had a probation and/or parole hold, 203 (2.12%) defendants had a hold from another Wisconsin county, while 49 (0.51%) had a hold from another state. 17 (0.19%) defendants had a federal hold. Defendants could have more than one hold at time of arrest. The figure below displays the total number of holds by type for defendants with one or more holds at time of arrest.



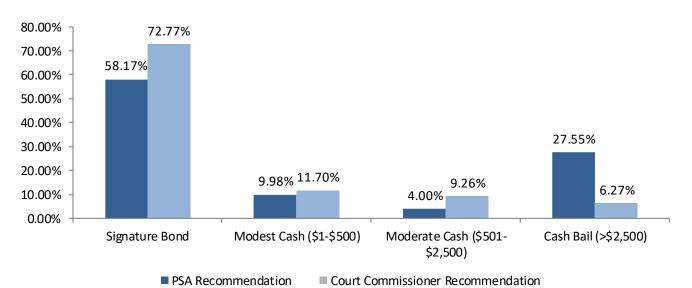
Dane County Criminal Justice Council • Research and Innovation Team Q4 Report Published: March 11, 2020 - DRAFT Prepared for: Dane County Criminal Justice Council, Pretrial Subcommittee



PSA Recommendation & Release Decision by Court Commissioners

PSA Recommendation indicates the release recommendation based on a risk factor calculation for each defendant and is designed to assist decision making during initial appearance. This recommendation may or may not be followed and does not provide information on actual release decisions made by the court commissioner. No PSA recommendation was provided for 56 (0.58%) generated PSAs.

Court Commissioner Release Decision provides actual release decisions made by a court commissioner. The figure compares the calculated PSA Recommendation (n=6,806) for each case that had a court commissioner release decision made. No court commissioner release decision was made for 2,768 (28.91%) cases and these cases are not included in the figure below. The majority of cases with no release recommendation occur when a defendant was released prior to their first court date, charges were reduced below a misdemeanor, or for other reasons.² Additional reasons could include dismissed cases or if a defendant has not yet had their initial appearance.



	PSA Recommendation		Court Commissioner Decision		
	Ν	%	N	%	
Signature Bond	3,959	58.17%	4,953	72.77%	
ModestCash(\$1-\$500)	679	9.98%	796	11.70%	
Moderate Cash (\$501-\$2,500)	272	4.00%	630	9.26%	
Cash Bail (>\$2,500)	1,875	27.55%	427	6.27%	

² Other reasons for cases with no release decision include: a defendant was released to appear, the District Attorney's office declined to prosecute, a defendant was released without bail, a defendant was referred to the deferred prosecution unit, the individual paid cash bail, or the individual pled guilty at first court date. See Appendix for additional information.





Appendix

Demographic Characteristics		Study Period to Quarter End (n=9,574)		4 th Quarter, 2019 (n=939)	
Measure	Description	N	%	Ν	%
Age at Arrest	17-24	2,334	24.38%	222	23.64%
	25-34	3,191	33.33%	313	33.33%
	35-44	2,003	20.92%	204	21.73%
	45-54	1,259	13.15%	120	12.78%
	55-64	631	6.59%	66	7.03%
	65+	156	1.63%	14	1.49%
Gender	Male	7,378	77.06%	702	74.76%
	Female	2,196	22.94%	237	25.24%
B A N	White	4,789	50.02%	448	48.96%
	Black	4,518	47.19%	458	50.05%
	Asian	129	1.35%	17	1.86%
	Native American	58	0.61%	6	0.66%
	Alaska Native	-	0.00%	-	0.00%
	Native Hawaiian/Pacific				
	Islander	-	0.00%	-	0.00%
	No Entry	81	0.85%	11	1.20%
Ethnicity	Hispanic/Latino	660	6.89%	86	9.16%
	Non-Hispanic/Latino	8,885	92.80%	849	90.42%
	No Entry	29	0.30%	4	0.43%

Study Period to Quarter End and 4th Quarter-2019 (July 1 – December 31) Comparison

Charge Information		,	Study Period to Quarter End (n=9,574)		4 th Quarter, 2019 (n=939)	
Measure Description		N	%	N	%	
Number of Charges	1	3,003	31.37%	328	34.93%	
	2	2,714	28.35%	306	32.59%	
	3	1,768	18.47%	190	20.23%	
	4+	2,089	21.82%	115	12.25%	
Any Charge Violent	No	6922	72.30%	677	78.27%	
	Yes	2642	27.60%	261	2.73%	
	No Entry	10	0.10%	1	0.01%	

5





Hold at Arrest Information ³		Study Period to Quarter End (n=9,574)		rter, 2019 =939)
	N	%	Ν	%
No Hold	7,574	78.96%	744	80.00%
Probation and Parole	1,748	18.22%	166	17.85%
Other WI county	203	2.12%	15	1.61%
Other State	49	0.51%	4	0.43%
ICE	11	0.11%	0	0.00%
USMS	5	0.05%	0	0.00%
Other	2	0.02%	1	0.11%

PSA Recommendation	Study Period to Quarter End (n=9,574)		4 th Quarter, 2019 (n=939)	
	N	%	N	%
Signature Bond	6,044	63.13%	566	60.28%
Cash Bail (>\$2,500)	897	9.37%	222	23.64%
Modest Cash Bail (\$1-\$500)	368	3.84%	91	9.69%
Moderate Cash Bail (\$501-\$2,500)	2,209	23.07%	47	5.01%
Not Provided (Null)	56	0.58%	13	1.38%

Court Commissioner Release Decision	,	Study Period to Quarter End (n=9,574)		rter, 2019 =939)
	Ν	%	N	%
Signature Bond	4,953	51.73%	490	52.18%
Cash Bail (>\$2,500)	796	8.31%	86	9.16%
Modest Cash Bail (\$1-\$500)	630	6.58%	50	5.32%
Moderate Cash Bail (\$501-\$2,500)	427	4.46%	41	4.37%
Not Provided (Null)	2,768	28.91%	272	28.97%

Reason for Commissioner Not Making a Release Decision	Study Period to Quarter End (n=9,574)		4 th Quarter, 2019 (n=939)	
	N	%	Ν	%
Release Prior to First Court Date	746	7.79%	81	8.63%
Not Part of Study: Reduced Below Misdemeanor	801	8.37%	59	6.28%
Not Part of Study: Other Reason	1039	10.85%	104	11.08%
Dismissed	21	0.22%	4	0.43%
Other	60	0.63%	1	0.11%
Pled Guilty	1	0.01%	0	0.00%
Pending; Initial Appearance has not taken place	100	1.04%	23	2.45%
Court Commissioner made release decision	6806	71.09%	667	71.03%





³ A defendant can have more than one hold at arrest