



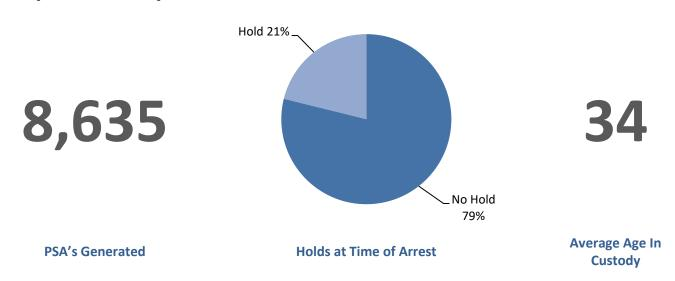
## Quarterly Report to the Pretrial Subcommittee

In Custody Public Safety Assessment (PSA)

Reporting Period:

June 1, 2017 - September 30, 2019

## **Key Take Aways**



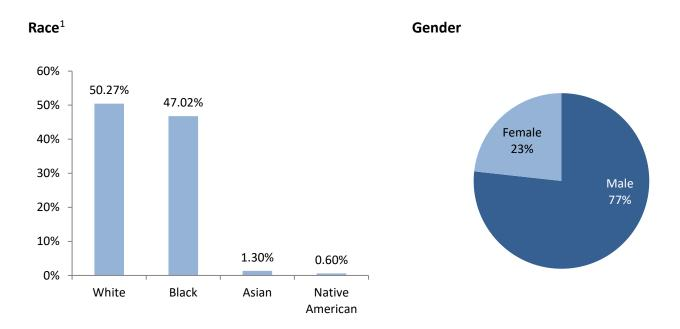
# **About the Public Safety Assessment**

The Public Safety Assessment (PSA) was implemented in Dane County in April 2017 as part of a collaborative assessment project with the Laura and John Arnold Foundation (LJAF) and the Access to Justice Lab (A2J) at Harvard Law School. The PSA was developed by LJAF to assist pre-trial judges gauge the risk a defendant poses by helping to predict the likelihood that an individual will commit a new crime if released before trial, and to predict the likelihood that an individual will fail to return for a future court hearing. The PSA will also flag defendants who present an elevated risk of committing a violent crime.

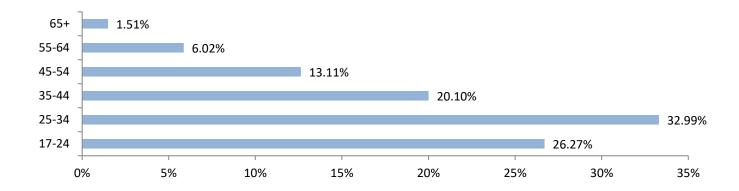
The following report is derived from PSAs generated during the reporting period. PSAs are relevant for defendants who are <u>in custody</u> awaiting their initial appearance and does not apply to defendants who have posted bail prior to their initial appearance. All data presented in this report should not be construed to provide any causal claims related to the PSA and subsequent court decisions. An Appendix is attached to provide comprehensive information on quarter and year-to-date statistics.

# **Demographic Characteristics**

For the 7,570 PSAs generated, the average age at arrest is about 34 years old. The majority of defendants (7,068) are non-Hispanic or Latino  $(^{93}\%)$ , 481  $(^{6}\%)$  defendants have Hispanic or Latino ethnicity.



#### Age at Arrest



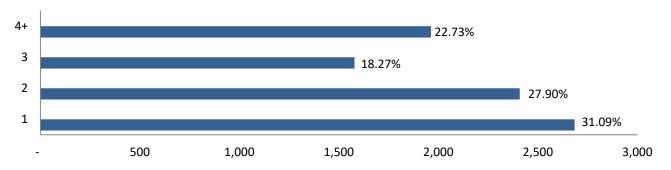
 $<sup>^{1}</sup>$  Race is documented as unknown for 70 defendants. A defendant can identify as more than one race.



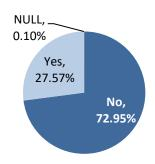
# **Charge Information**

These measures are for charges from arrest records over the reporting period. PSAs with most serious charge type as a county ordinance or a non-criminal charge are not included in the study, yet are reported below. The maximum number of arrest charges for a defendant is 30. Enhancers to charges are coded as additional charges and are included in the data counts below.

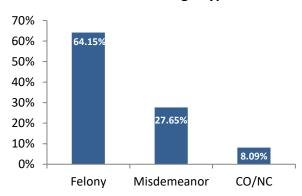
#### **Number of Charges per Arrest**



#### **Are Any Charges Violent?**

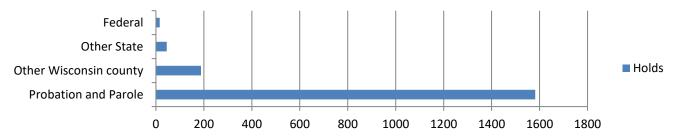


#### What is the most serious Charge Type?



#### **Hold at Arrest**

This measure identifies whether a defendant has a hold at the time of arrest. The vast majority of defendants (6,830, 79.1%) had no hold. 1,582 (18.18%) defendants had a probation and/or parole hold, 188 (2.16%) defendants had a hold from another Wisconsin county, while 45 (0.52%) had a hold from another state. 17 (0.20%) defendants had a federal hold. Defendants could have more than one hold at time of arrest. The figure below displays the total number of holds by type for defendants with one or more holds at time of arrest.

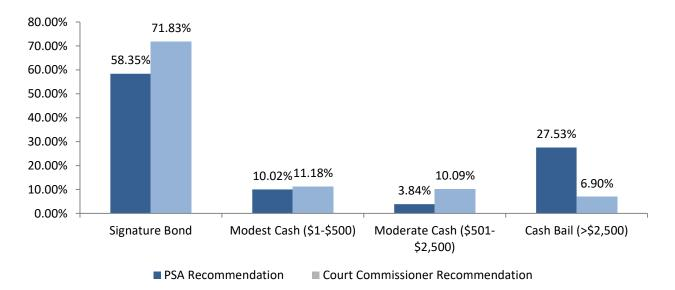




# PSA Recommendation & Release Decision by Court Commissioners

*PSA Recommendation* indicates the release recommendation based on a risk factor calculation for each defendant and is designed to assist decision making during initial appearance. This recommendation may or may not be followed and does not provide information on actual release decisions made by the court commissioner. No PSA recommendation was provided for 43 (0.50%) generated PSAs.

Court Commissioner Release Decision provides actual release decisions made by a court commissioner. The figure compares the calculated PSA Recommendation (n=6,139) for each case that had a court commissioner release decision was made for 2,496 (28.91%) cases and these cases are not included in the figure below. The majority of cases with no release recommendation occur when a defendant was released prior to their first court date, charges were reduced below a misdemeanor, or for other reasons.<sup>2</sup> Additional reasons could include dismissed cases or if a defendant has not yet had their initial appearance.



	PSA Recommendation		Court Commissioner Decision		
	N	%	N	%	
Signature Bond	3,582	58.35%	4,463	72.70%	
Modest Cash (\$1-\$500)	615	10.02%	710	11.57%	
Moderate Cash (\$501-\$2,500)	236	3.84%	580	9.45%	
Cash Bail (>\$2,500)	1,690	27.53%	386	6.29%	

<sup>&</sup>lt;sup>2</sup> Other reasons for cases with no release decision include: a defendant was released to appear, the District Attorney's office declined to prosecute, a defendant was released without bail, a defendant was referred to the deferred prosecution unit, the individual paid cash bail, or the individual pled guilty at first court date. See Appendix for additional information.

Dane County Criminal Justice Council • Research and Innovation Team

Q3 Report Published: December 12, 2019

Prepared for: Dane County Criminal Justice Council, Pretrial Subcommittee - DRAFT





# **Appendix**

### Study Period to Quarter End and 3<sup>rd</sup> Quarter-2019 (July 1 – September 30) Comparison

Demographic Characteristics		Study Period to Quarter End		3 <sup>rd</sup> Quarter, 2019	
		(n=8,635)		(n=1,127)	
Measure	Description	N	%	N	%
Age at Arrest	17-24	2,268	26.27%	282	25.02%
	25-34	2,849	32.99%	349	30.97%
	35-44	1,736	20.10%	226	20.05%
	45-54	1,132	13.11%	173	15.35%
	55-64	520	6.02%	83	7.36%
	65+	130	1.51%	14	1.24%
Gender	Male	6,676	77.31%	897	79.59%
	Female	1,959	22.69%	230	20.41%
Race	White	4,341	50.27%	548	59.89%
	Black	4,060	47.02%	551	60.22%
	Asian	112	1.30%	11	1.20%
	Native American	52	0.60%	8	0.87%
	Alaska Native	-	0.00%	0	0.00%
	Native Hawaiian/Pacific				
	Islander	-	0.00%	0	0.00%
Ethnicity	Hispanic/Latino	574	6.65%	99	8.78%
	Non-Hispanic/Latino	8,036	93.06%	1024	90.86%

Charge Information		Study Period to	Study Period to Quarter End		3 <sup>rd</sup> Quarter, 2019	
		(n=8,6	(n=8,635) (n=1,127)		L,127)	
Measure	Description	N	N %		%	
Number of Charges	1	2,685	31.09%	337	29.90%	
	2	2,409	27.90%	273	24.22%	
	3	1,578	18.27%	194	17.21%	
	4+	1,963	22.73%	323	28.66%	
Any Charge Violent	No	6,245	72.32%	783	90.52%	
	Yes	2,381	27.57%	344	3.98%	
	No Entry	9	0.10%	0	0.00%	



Hold at Arrest Information <sup>3</sup>	Study Period to Quarter End		3 <sup>rd</sup> Quarter, 2019	
	(n=8,635)		(n=1	,127)
	N	%	N	%
No Hold	6,830	78.85%	929	82.80%
Probation and Parole	1,582	18.26%	172	15.33%
Other WI county	188	2.17%	17	1.52%
Other State	45	0.52%	4	0.36%
ICE	11	0.13%	0	0.00%
USMS	5	0.06%	0	0.00%
Other	1	0.01%	0	0.00%

PSA Recommendation	Study Period to Quarter End		3 <sup>rd</sup> Quarter, 2019	
	(n=8,635)		(n=1,127)	
	N %		N	%
Signature Bond	5,478	63.44%	670	59.45%
Cash Bail (>\$2,500)	806	9.33%	309	27.42%
Modest Cash Bail (\$1-\$500)	321	3.72%	90	7.99%
Moderate Cash Bail (\$501-\$2,500)	1,987	23.01%	44	3.90%
Not Provided (Null)	43	0.50%	14	1.24%

Court Commissioner Release Decision	•	Study Period to Quarter End (n=8,635)		rter, 2019 I,127)
	N	%	N	%
Signature Bond	4,463	51.69%	665	59.01%
Cash Bail (>\$2,500)	710	8.22%	93	8.25%
Modest Cash Bail (\$1-\$500)	580	6.72%	67	5.94%
Moderate Cash Bail (\$501-\$2,500)	386	4.47%	35	3.11%
Not Provided (Null)	2,496	28.91%	267	23.69%

Reason for Commissioner Not Making a Release Decision	Study Period to Quarter End (n=8,635)		3 <sup>rd</sup> Quarter, 2019 (n=1,127)	
	N	%	N	%
Release Prior to First Court Date	665	7.70%	31	2.75%
Not Part of Study: Reduced Below Misdemeanor	742	8.59%	68	6.03%
Not Part of Study: Other Reason	935	10.83%	121	10.74%
Dismissed	17	0.20%	2	0.18%
Other	59	0.68%	2	0.18%
Pled Guilty	1	0.01%	0	0.00%
Pending; Initial Appearance has not taken place	77	0.89%	43	3.82%
Court Commissioner made release decision	6,139	71.09%	860	76.31%

Dane County Criminal Justice Council • Research and Innovation Team

Q3 Report Published: December 12, 2019

**Prepared for:** Dane County Criminal Justice Council, Pretrial Subcommittee - DRAFT





<sup>&</sup>lt;sup>3</sup> A defendant can have more than one hold at arrest