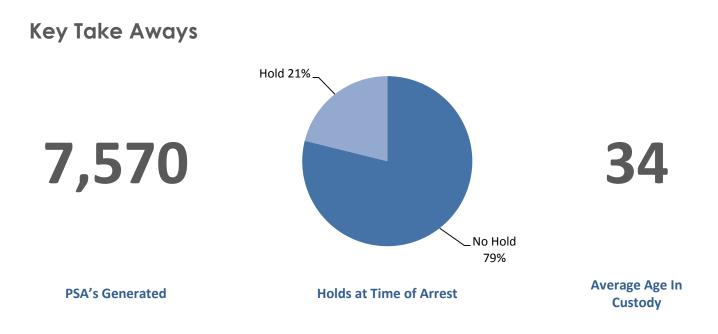




### **Quarterly Report to the Pretrial Subcommittee**

In Custody Public Safety Assessment (PSA)

Reporting Period: May 26, 2017 – June 30, 2019



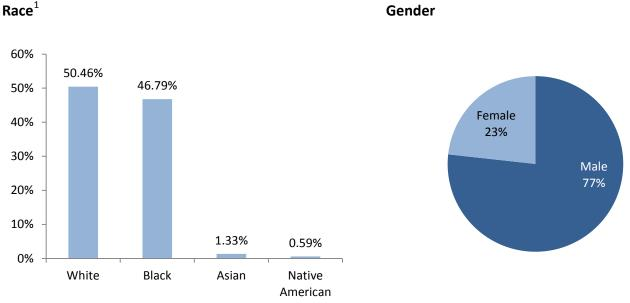
### About the Public Safety Assessment

The Public Safety Assessment (PSA) was implemented in Dane County in April 2017 as part of a collaborative assessment project with the Laura and John Arnold Foundation (LJAF) and the Access to Justice Lab (A2J) at Harvard Law School. The PSA was developed by LJAF to assist pre-trial judges gauge the risk a defendant poses by helping to predict the likelihood that an individual will commit a new crime if released before trial, and to predict the likelihood that an individual will fail to return for a future court hearing. The PSA will also flag defendants who present an elevated risk of committing a violent crime.

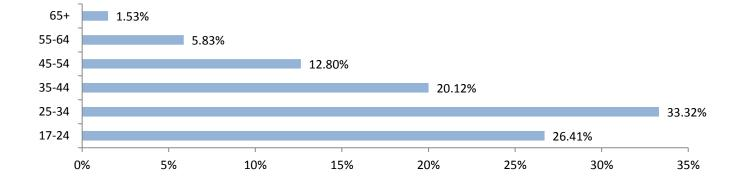
The following report is derived from PSAs generated during the reporting period. PSAs are relevant for defendants who are *in custody* awaiting their initial appearance and does not apply to defendants who have posted bail prior to their initial appearance. All data presented in this report should not be construed to provide any causal claims related to the PSA and subsequent court decisions. An Appendix is attached to provide comprehensive information on quarter and year-to-date statistics.

## **Demographic Characteristics**

For the 7,570 PSAs generated, the average age at arrest is about 34 years old. The majority of defendants (7,068) are non-Hispanic or Latino (~93%), 481 (~6%) defendants have Hispanic or Latino ethnicity.



#### Age at Arrest



<sup>1</sup> Race is documented as unknown for 62 defendants. A defendant can identify as more than one race.

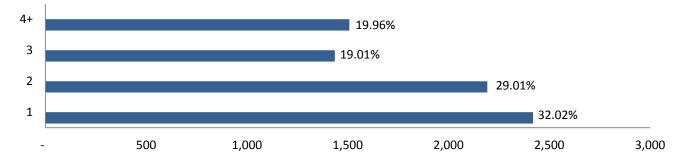
Dane County Criminal Justice Council • Research and Innovation Team Q2 Report Published: August 28, 2019 Prepared for: Dane County Criminal Justice Council, Pretrial Subcommittee



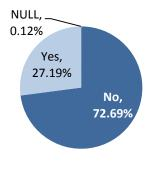
# Charge Information

These measures are for charges from arrest records over the reporting period. PSAs with most serious charge type as a county ordinance or a non-criminal charge are not included in the study, yet are reported below. The maximum number of arrest charges for a defendant is 30. Enhancers to charges are coded as additional charges and are included in the data counts below.

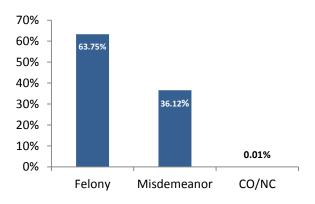
#### Number of Charges per Arrest





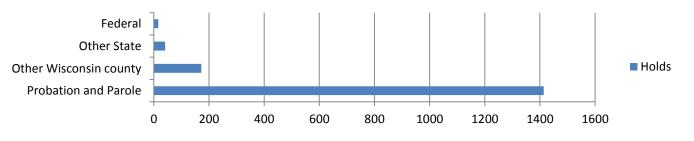


What is the most serious Charge Type?



### Hold at Arrest

This measure identifies whether a defendant has a hold at the time of arrest. The vast majority of defendants (5,935; 78.31%) had no hold. 1,414 (18.66%) defendants had a probation and/or parole hold , 172 (2.27%) defendants had a hold from another Wisconsin county, while 41 (0.54%) had a hold from another state. 17 (0.23%) defendants had a federal hold. Defendants could have more than one hold at time of arrest. The figure below displays the total number of holds by type for defendants with one or more holds at time of arrest.



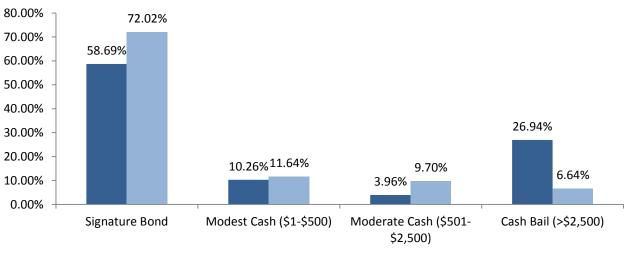
Dane County Criminal Justice Council • Research and Innovation Team Q2 Report Published: August 28, 2019 Prepared for: Dane County Criminal Justice Council, Pretrial Subcommittee



### PSA Recommendation & Release Decision by Court Commissioners

*PSA Recommendation* indicates the release recommendation based on a risk factor calculation for each defendant and is designed to assist decision making during initial appearance. This recommendation may or may not be followed and does not provide information on actual release decisions made by the court commissioner. No PSA recommendation was provided for 30 (0.40%) generated PSAs.

*Court Commissioner Release Decision* provides actual release decisions made by a court commissioner. The figure compares the calculated PSA Recommendation (n=5,301) for each case that had a court commissioner release decision made. No court commissioner release decision was made for 2,269 (29.97%) cases and these cases are not included in the figure below. The majority of cases with no release recommendation occur when a defendant was released prior to their first court date, charges were reduced below a misdemeanor, or for other reasons.<sup>2</sup> Additional reasons could include dismissed cases or if a defendant has not yet had their initial appearance.



PSA Recommendation
Court Commissioner Decision

	PSA Recommendation		Court Commissioner Decision		
	Ν	%	N	%	
Signature Bond	3,111	58.69%	3,818	72.02%	
Modest Cash (\$1-\$500)	544	10.26%	617	11.64%	
Moderate Cash (\$501-\$2,500)	210	3.96%	514	9.70%	
Cash Bail (>\$2,500)	1,428	26.94%	352	6.64%	

<sup>&</sup>lt;sup>2</sup> Other reasons for cases with no release decision include: a defendant was released to appear, the District Attorney's office declined to prosecute, a defendant was released without bail, a defendant was referred to the deferred prosecution unit, the individual paid cash bail, or the individual pled guilty at first court date. See Appendix for additional information.





# Appendix

Demographic Characteristics		Study Period to Quarter End (n=7,570)		2 <sup>nd</sup> Quarter, 2019 (n=817)	
Age at Arrest	17-24	1,999	26.41%	196	23.99%
	25-34	2,522	33.32%	270	33.17%
	35-44	1,523	20.12%	172	21.05%
	45-54	969	12.80%	116	14.20%
	55-64	441	5.83%	47	5.75%
	65+	116	1.53%	15	1.84%
Gender	Male	5,826	76.96%	623	76.25%
	Female	1,744	23.04%	194	23.75%
Race	White	3,820	50.46%	379	41.42%
	Black	3,542	46.79%	417	45.57%
	Asian	101	1.33%	9	0.98%
	Native American	45	0.59%	3	0.33%
	Alaska Native	-	0.00%	0	0.00%
	Native Hawaiian/Pacific				
	Islander	-	0.00%	0	0.00%
Ethnicity	Hispanic/Latino	481	6.35%	73	8.94%
	Non-Hispanic/Latino	7,068	93.37%	744	91.06%

#### Study Period to Quarter End and 2<sup>nd</sup> Quarter-2019 (April 1 – June 30) Comparison

Charge Information			Study Period to Quarter End (n=7,570)		2 <sup>nd</sup> Quarter, 2019 (n=817)	
Measure Description		N	%	N	%	
Number of Charges	1	2,419	32.02%	214	26.10%	
	2	2,192	29.01%	221	26.95%	
	3	1,436	19.01%	150	18.29%	
	4+	1,508	19.96%	235	28.66%	
Any Charge Violent	No	5,503	72.69%	578	66.82%	
	Yes	2,058	27.19%	239	3.16%	
	No Entry	9	0.13%	0	0.00%	

5



Hold at Arrest Information <sup>3</sup>		Study Period to Quarter End (n=7,570)		rter, 2019 817)
	Ν	%	N	%
No Hold	5,935	78.31%	607	76.07%
Probation and Parole	1,414	18.66%	175	21.93%
Other WI county	172	2.27%	12	1.50%
Other State	41	0.54%	4	0.50%
ICE	11	0.15%	0	0.00%
USMS	5	0.07%	0	0.00%
Other	1	0.01%	0	0.00%

PSA Recommendation	Study Period to Quarter End (n=7,570)		2 <sup>nd</sup> Quarter, 2019 (n=817)	
	Ν	%	N	%
Signature Bond	4,851	64.08%	478	58.51%
Cash Bail (>\$2,500)	721	9.52%	208	25.46%
Modest Cash Bail (\$1-\$500)	279	3.69%	87	10.65%
Moderate Cash Bail (\$501-\$2,500)	1,689	22.31%	30	3.67%
Not Provided (Null)	30	0.40%	14	1.71%

Court Commissioner Release Decision		Study Period to Quarter End (n=7,570)		arter, 2019 =817)
	N %		N	%
Signature Bond	3,818	50.44%	465	56.92%
Cash Bail (>\$2,500)	617	8.15%	95	11.63%
Modest Cash Bail (\$1-\$500)	514	6.79%	43	5.26%
Moderate Cash Bail (\$501-\$2,500)	352	4.65%	30	3.67%
Not Provided (Null)	2,269	29.97%	184	22.52%

Reason for Commissioner Not Making a Release	Study Period to Quarter End		2 <sup>nd</sup> Quarter, 2019	
Decision	(n=7,570)		(n=817)	
	Ν	%	N	%
Release Prior to First Court Date	623	8.23%	21	2.57%
Not Part of Study: Reduced Below Misdemeanor	681	9.00%	51	6.24%
Not Part of Study: Other Reason	798	10.54%	37	4.53%
Dismissed	15	0.20%	0	0.00%
Other	55	0.73%	9	1.10%
Pled Guilty	1	0.01%	0	0.00%
Pending; Initial Appearance has not taken place	96	1.27%	66	8.08%
Court Commissioner made release decision	5301	70.03%	633	77.48%

6



 $<sup>^{\</sup>rm 3}$  A defendant can have more than one hold at arrest